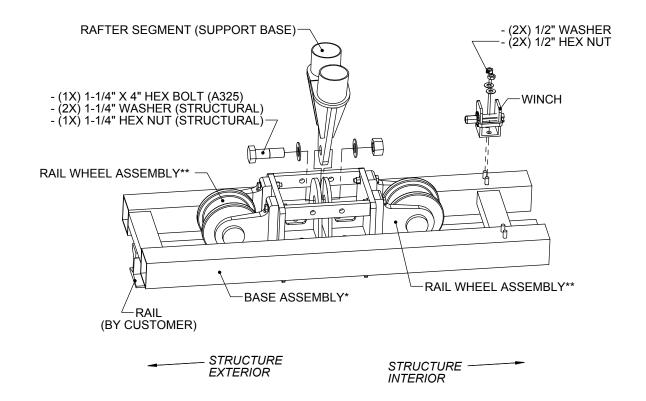
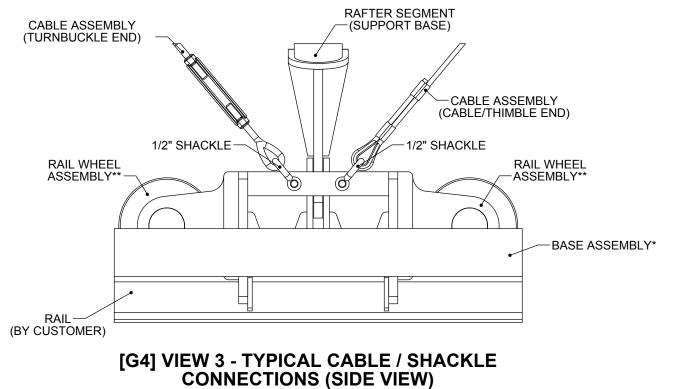
\*NOTE: REFER TO SHEET [H1] FOR BASE ASSEMBLY SKU.
\*\*NOTE: REFER TO SHEET [G6] VIEW 1 FOR RAIL WHEEL ASSEMBLY SKU.



## [G4] VIEW 1 - RAIL SEGMENT TO RAFTER SEGMENT CONNECTIONS (END)

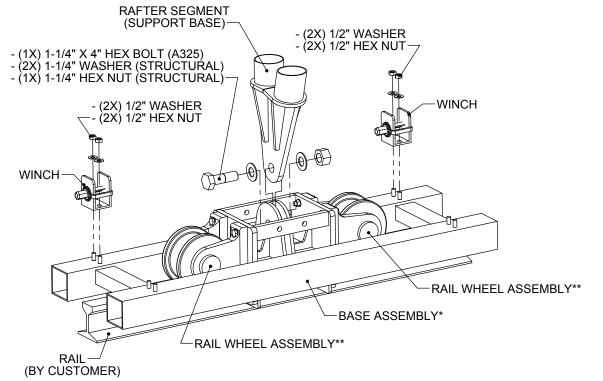
\*NOTE: REFER TO SHEET [H1] FOR BASE ASSEMBLY SKU.
\*\*NOTE: REFER TO SHEET [G6] VIEW 1 FOR RAIL WHEEL ASSEMBLY SKU.



\*NOTE: REFER TO SHEET [H1] FOR BASE ASSEMBLY SKU.
\*\*NOTE: REFER TO SHEET [G6] VIEW 1 FOR RAIL WHEEL ASSEMBLY SKU.

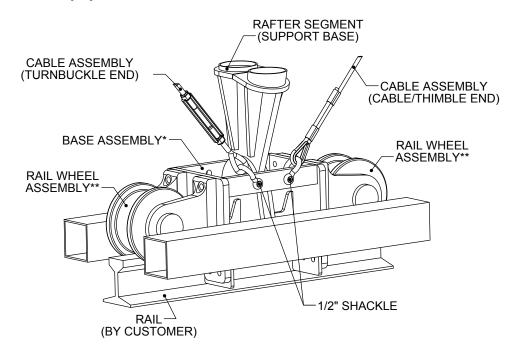


IF COVER HAS A SINGLE POCKET ABOVE BASE, TWO (2) WINCHES WILL BE USED AS SHOWN. IF COVER HAS SINGLE POCKET ABOVE WINCH WITH AN ADDITIONAL POCKET BELOW WINCH, ONLY ONE (1) WINCH WILL BE ATTACHED TO BASE AND ONE ADDITIONAL SECURING METHOD USED FOR BELOW BASE.



[G4] VIEW 2 - RAIL SEGMENT TO RAFTER SEGMENT CONNECTIONS (MID)

\*NOTE: REFER TO SHEET [H1] FOR BASE ASSEMBLY SKU.
\*\*NOTE: REFER TO SHEET [G6] VIEW 1 FOR RAIL WHEEL ASSEMBLY SKU.



[G4] VIEW 4 - TYPICAL CABLE / SHACKLE CONNECTIONS

INFORMATION: STRUCTURE SKU # T100HKVF001175	CONTACT: CONTACT PHONE: 100' X 175'	SHEET TITLE:  BASE WINCH & CABLE CONNECTION DETAILS    STRUCTURE DESCRIPTION:
CUSTOMER INFORMATION:	CUSTOMER CONTACT:	SHEET TITLE: BASE WINCH & CABL

_		
DRAWING DETAILS		
DRAWN BY: SMN		CREATION DATE: 6/11/2019
REVISIONS:		
NO.	BY:	REVISION DATE:
1		
2		
3		
4		
NOT TO SCALE SHEET SIZE: 11X17		
SHEET:		
\		

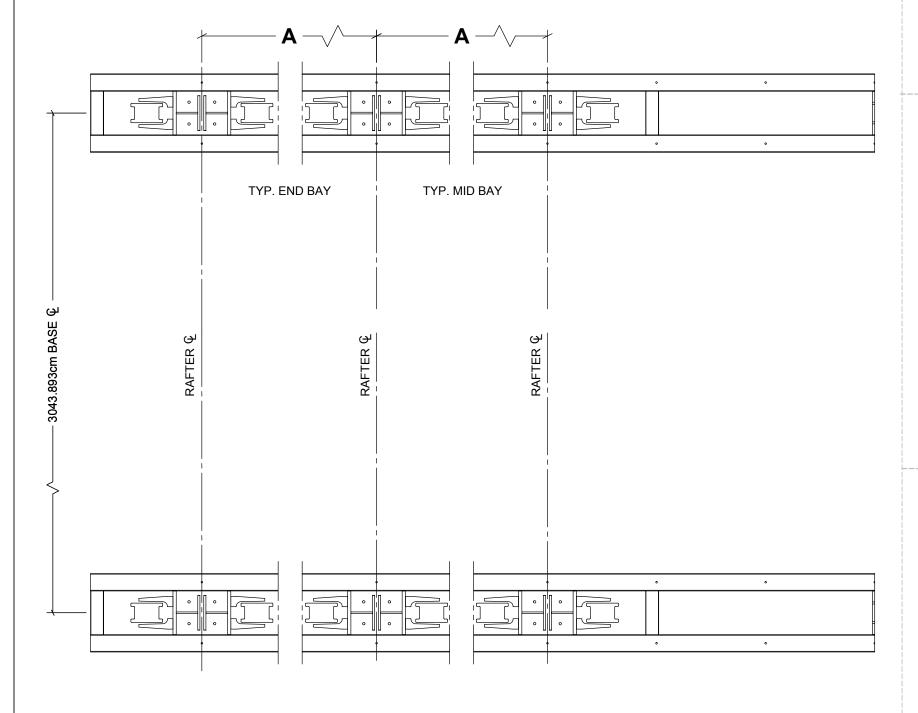
G4

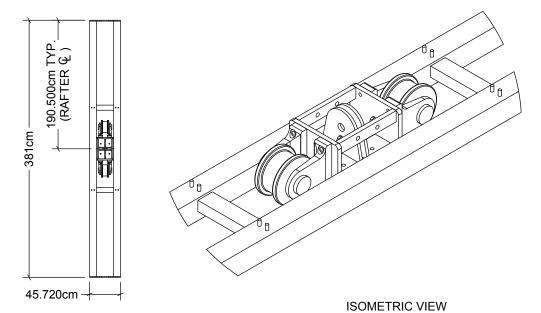
## \*REFER TO SHEET [C1] FOR BAY NUMBERING

BAY NUMBER*	A (RAFTER SPACING)
1 _ 1/	381cm

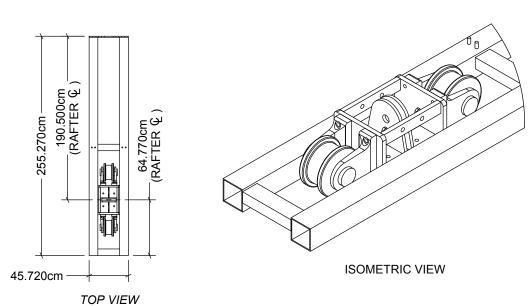
## \*\*REFER TO SHEET [E1] FOR BASE LOCATIONS

RAFTER TYPE	LEFT BASE SKU**	RIGHT BASE SKU**
END	BP046S150E	BP046S150E
MID	BP046S150M	BP046S150M





**BP046S150M DETAILS** 



TOP VIEW

CUSTOMER INFORMATION:		STRUCTURE SKU # 1700HKVF001175	
CUSTOMER CONTACT:	CONTACT PHONE:	STRUCTURE SIZE: 100' X 175'	
SHEETTITLE: BASE PLATE LAYOUT & DETAILS	TAILS	STRUCTURE DESCRIPTION:	

	DRAWING DETAILS			
	DRAWN BY: SMN		CREATION DATE: 6/11/2019	
	REVIS		SIONS:	
	NO.	BY:	REVISION DATE:	
	1			
LION.	2			
SEOP	3			
HELICAL BASE OPTION	4			
HELIC	NO	T TO SCALE	SHEET SIZE: 11X17	
	SH	EET:		

H1